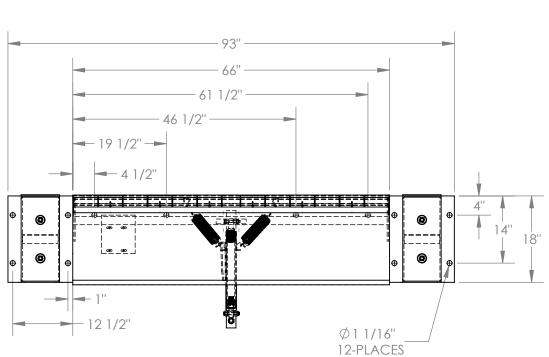
EDGE-O-DOCKLEVELER - PE-3066

APPROX WEIGHT: 644.13 lbs.

*** ANY ADDITIONS, DELETIONS, OR OMISSIONS MUST BE CORRECTED ON THIS DRAWING AS THIS DRAWING WILL BE CONSIDERED ALL INCLUSIVE *** ALL GRAPHICS PROVIDED ARE FOR REFERENCE ONLY. IF CERTAIN DIMENSIONS ARE CRITICAL PLEASE VERIFY THOSE DIMENSIONS WITH YOUR SALESPERSON

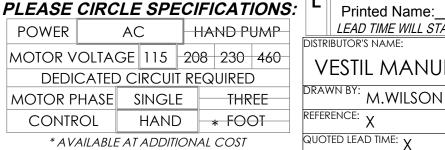


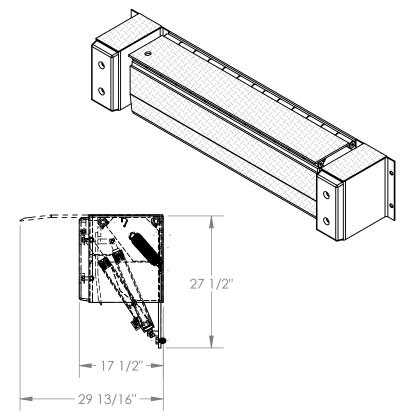
STANDARD FEATURES

MODEL NUMBER IS PE-3066 OVERALL WIDTH IS 93" DECK WIDTH IS 66" OVERALL DEPTH WITH RAMP OUT IS 29 13/16" **BUMPER PROJECTION IS 17 1/2"** UNIFORM CAPACITY IS 30,000 lbs. 5" ABOVE / 5" BELOW SERVICE RANGE RECOMMENDED FOR DOCKS AT LEAST 48" HIGH. UNIT COMES WITH MOTOR, PUMP, CONTROL BOX, CYLINDER, HYDRAULIC LINES AND OIL. TREADPLATE RAMP & DECK CONSTRUCTION

SPECIAL FEATURES

NONE





DIMENSION TOLERANCE ± 1/4"

W.O.# X

SALES: X

06-007-010

SCALE: 1:20 FILE NAME:

A P P R	REPRESENTED SATISFIES REQUIREMENTS. I ALSO A CONFIRM PRODUC COMPLIANCE WITH ALL AND LOCAL REGULA	GREE THAT THE PRODUCT AS DESIGN AND DIMENSION CKNOWLEDGE MY DUTY TO CT AND INSTALLATION APPLICABLE FEDERAL, STATE TIONS AND STANDARDS. ARE NON-RETURNABLE
O V		[] As marked
A	Signed:	Date:
L	Signed:	
1 1	L ETHIEU NAME	

LEAD TIME WILL START UPON RECEIPT OF SIGNED APPROVAL DRAWING

QUOTE #

Χ

12/19/2012

VESTIL MANUFACTURING

QUOTED LEAD TIME: X